

# Active Infrared Door Sensor



# MIRAGE



## **Recess Mount**

Optex Mirage is designed to be installed in the header of the door operator or as a built in ceiling mount sensor.

It offers you both safety and activation on all types of automatic doors.

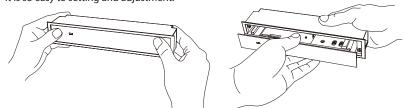
It combines easy adjustable settings, providing maximum safety in a wide array of applications. Active Infrared Door Sensor MIRAGE

Elegant solution for design conscious applications The Optex Mirage is designed for installation in the header of the door operator.

Due to its recessed mounted design and the 2 rows of presence detection, this sensor is an elegant and safe solution for applications where design of appearance is very much emphasized.

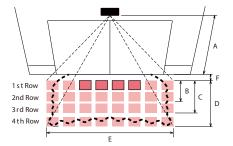
## One Push Opening Body Structure

By pressing the detection window, The main body appears. It is so easy to setting and adjustment.



Specifications					
Model	MIRAGE				
Mounting height	3.0 m (9' 10") max.				
Detection area	See detection area				
Detection method	Active infrared reflection method				
Detection angle adjustment	±4°adjustable by steps of 1 degree (deep/shallow)				
Power supply	12 to 30 V AC/DC				
Current draw	200 mA max. (at 12 V DC)				
Operating indicator	Green : Standby Red: 1st Row detection active Orange: Other rows detection active				
Output contact	Form C relay 50 V, 0.3 A max.				
Relay hold time	0.5s				
Operating temperature	-20 to +55° C (-4 to +131°F)				
Outer dimensions	244 x 52.5 x 43 mm (w x h x d)				
Weight	260 g (9.2 oz)				
Accessories	Accessories 3m Connection cable, area adjust ment tool				

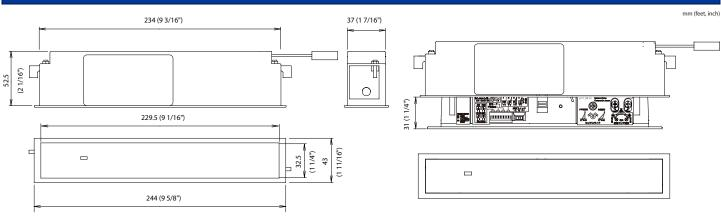
#### **Detection Area**



: Emitting Spot : Detection Area

						official (icee)
	А	2.00 (6' 6 3/4")	2.20 (7' 2 5/8")	2.50 (8' 2 7/16")	2.70 (8' 10 5/16")	3.00 (9' 10 1/8")
	В	0.42 (1' 4 11/16")	0.47 (1' 6 3/8")	0.53 (1' 8 7/8")	0.57 (1' 10 1/2")	0.64 (2' 1")
	С	0.85 (2' 9 5/8")	0.94 (3' 15/16")	1.07 (3' 6")	1.15 (3' 9 3/8")	1.28 (4' 2 3/8")
	D	1.50 (4' 11 1/8")	1.65 (5' 5 1/16")	1.88 (6' 1 7/8")	2.03 (6' 7 13/16")	2.25 (7' 4 11/16")
ĺ	Е	2.07 (6' 9 5/8")	2.28 (7' 5 3/4")	2.59 (8' 6")	2.80 (9' 2 3/16")	3.11 (10' 2 3/8")
	F	0.21 (8 1/8")	0.23 (8 15/16")	0.26 (10 3/16")	0.28 (11")	0.31 (1' 3/16)

#### Dimensions



#### Manufacturer / Asia sales Div.

#### OPTEX CO.,LTD.

#### Asia Sales Div.

TEL.: +81-77-579-8030 FAX.: +81-77-579-8136 WEBSITE: www.optex.co.jp/as/eng/index.html

North and South American Subsidiary

#### OPTEX INCORPORATED. AMERICAS HEADQUARTERS

18730 South Wilmington Ave. Suite 100 Rancho Dominguez, CA 90220 U.S.A. TOLL-FREE: 800 877 6656 FAX.: +1 310 214 8655 WEBSITE: www.ot-inc.com

#### **East Coast Office**

8510 McAlpines Park Drive, Suite 108 Charlotte, NC 28211 U.S.A. TOLL-FREE: 800 877 6656 FAX.: +1 704 365 0818 WEBSITE: www.ot-inc.com European Subsidiary

#### **OPTEX Technologies B.V.**

Henricuskade 17, 2497 NB The Hague, The Netherlands TEL.: +31(0)70 419 41 00 FAX.: +31(0)70 317 73 21 E-MAIL: info@optex.eu WEBSITE: www.optex.eu Unit<sup>,</sup> m (feet)